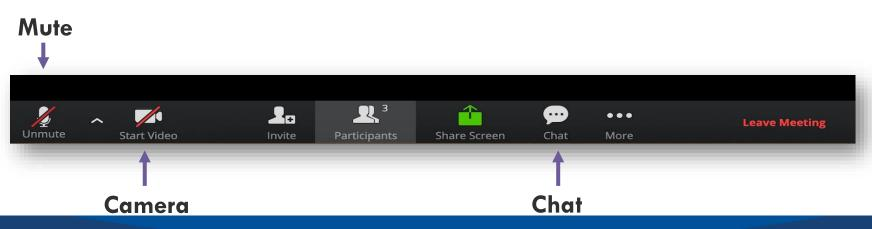
Thank you for your participation.

The meeting will begin shortly.

- During this meeting, your camera will be off and your microphone muted.
- The presenters and presentations will be featured on your screens for the duration of the meeting.
- Please submit questions and comments using the Chat function. These will be addressed during the Questions/Comments portion of the agenda.
 - Turn on the "Chat" to submit.





HCAA Project No. 6915 22 HCAA Tampa International Airport Master Plan Update (MPU) Public Outreach Meeting #3



July 25, 2023

TAMPA INTERNATIONAL AIRPORT



Annual Passengers

23,448,336

(Projected for FY23)

Daily Average **64,242**



Highest Traffic Month

March

2,252,769



Lowest Traffic Month

September

1,336,353







Shops and Restaurants



485,892,347

Pounds of Cargo

Calendar Year 2022




3 General Aviation Airports

Peter O. Knight, Plant City, Tampa Executive







Annual Operations 144K





Hangars

335





Based Aircraft

357

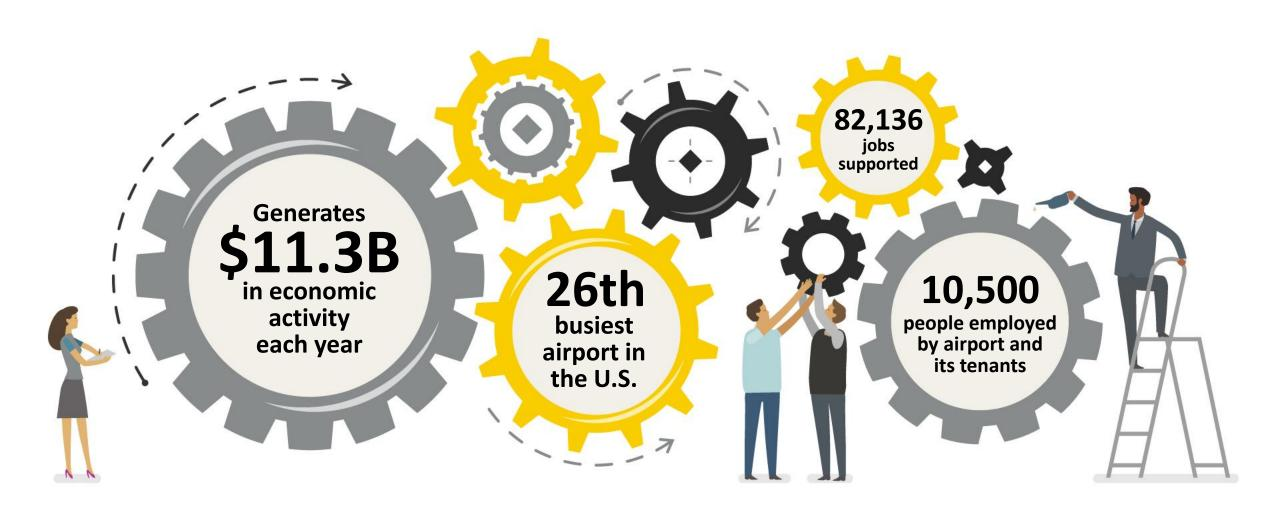




Economic Impact

\$563.4M







^{*}Sources: FDOT Aviation Economic Impact Study 2022; FAA CY22 Enplanement Data

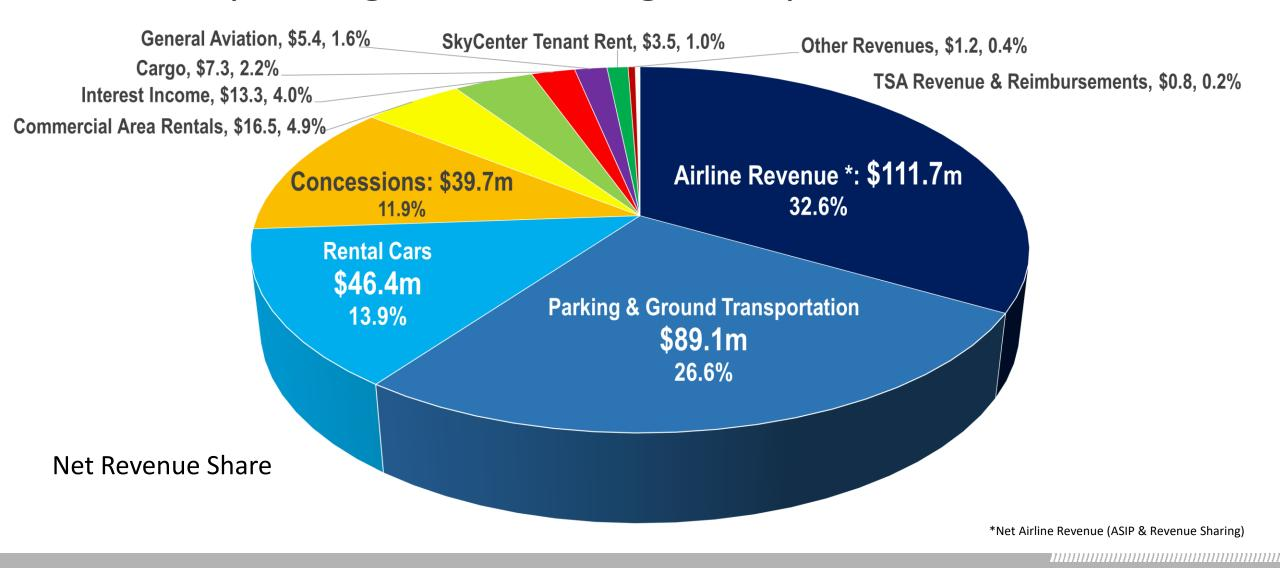
Fundamentals of Our Business

- Unique independent special district
 - Single business purpose government
 - Own, operate all public airports in the County
- Federally regulated
 - Must be self-sustaining
 - Our revenues can only be used at the airport and must be tied to airport purposes; cannot go to other community projects





FY2023 Operating Revenue Budget – Top Drivers





Top 3 Largest Airline Market Share by percentage



Southwest

26.2%



Delta

17.8%



American

17.1%



Top 10 Markets for Tampa

- 1. New York
- 2. Chicago
- 3. Atlanta
- 4. Boston
- 5. Philadelphia
- 6. Detroit
- 7. Dallas
- 8. Denver
- 9. Washington, D.C.
- 10. Minneapolis

Calendar Year 2022



TPA's Catchment Area

3.3 million

in 4-county primary catchment area of Tampa Bay Metropolitan Statistical Area: *Hillsborough, Pinellas, Hernando and Pasco*

5.2 million

in 9-county area comprising primary and secondary catchments: *Primary counties plus Citrus, Manatee, Sarasota, Polk and Sumter*

Source: ESRI Business Analyst – 2022 Total Population



O Jacksonvile

Citrus

Hernando

Tampa

St. Petersburg Hillsborough

Sarasota

Sumter

Polk

O Daytona Beach

O Melbourne

O West Palm

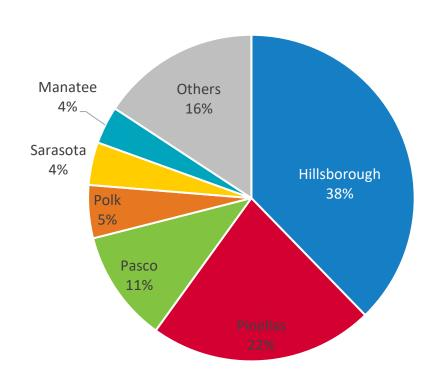
O Miami

O Ft. Lauderdale

O Orlando

Hillsborough & Pinellas Contribute 60% of Originating Traffic Over 3,700 daily originating passengers come from other area counties

TPA Domestic Traffic by Originating County





Source: ADI Airport Catchment Analytics (YE June 2022) – TPA Primary and Secondary Catchments



TPA Nonstop Destinations





Cancun

TPA currently serves more points than pre-COVID

Source: Diio Mi Schedule July 12, 2023. Currently Served includes all destinations available to purchase nonstop flights



Punta Cana

Montego Bay

Santo Domingo

Grand Cayman

Panama City

Aguadilla

Upcoming Domestic and International Launches at TPA

July

September

October

November



Providence



Raleigh-Durham



- Charleston (WV)
- Columbus
- Pittsburgh



San Diego



- Montreal
- Toronto

jetBlue[®]

Aguadilla

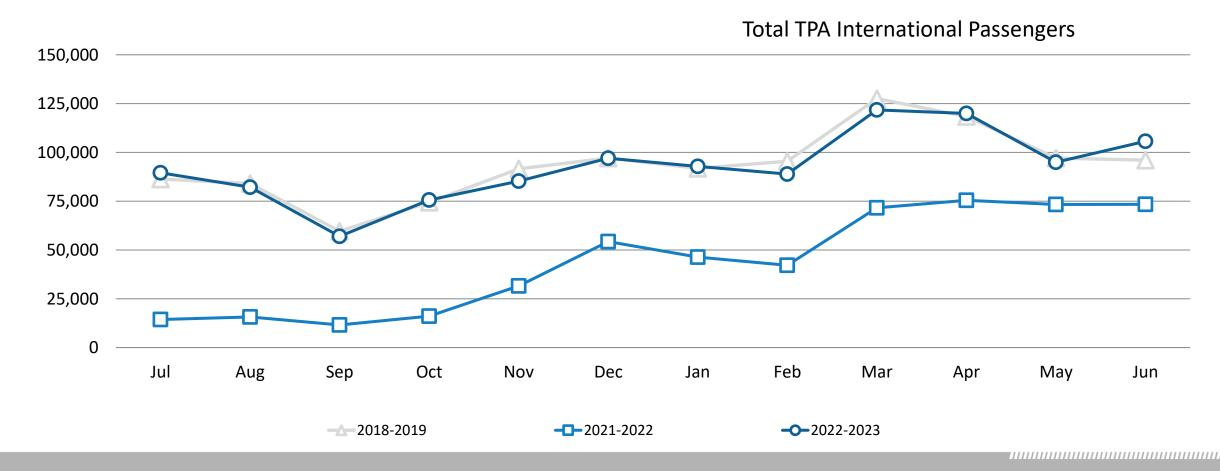


Greensboro



International Passengers

TPA served 105,704 international passengers in June 2023, +10.0% vs. June 2019 and +44.0% vs. June 2022





TPA Largest Unserved

Domestic				
City	2022 PDEW			
Sacramento	76.9			
Santa Ana	59.3			
Albuquerque	53.9			
San Jose	39.5			
Reno	38.5			
Des Moines	34.4			
Burlington	33.2			
Greensboro	31.8			
Madison	30.1			
Oakland	26.4			
Asheville	23.4			

International				
City	2022 PDEW			
Rome	33.5			
Amsterdam	33.3			
Paris	31.9			
San Jose del Cabo	24.2			
Dublin	23.0			
San Jose, CR	21.5			
Barcelona	21.2			
Mexico City	15.9			



Source: Diio Mi YE Dec 2022, PDEW= Passengers Daily Each Way



MASTER PLAN



Phase 1: Decongestion 2013-2018

Complete

Rental Car Center

Automated People Mover
Main Terminal Expansion &
Concessions Redevelopment



Phase 2: Enabling 2018-2025

Underway

Curbside Expansion

Complete:

SkyCenter Development

Central Utility Plant

Roadway Expansion



Phase 3: Growth
Construction 2024-2027

Next

16-gate Airside D



Airside D

EXISTING



PROPOSED



STATUS: Received Board approval in September 2022; Board selected Design Builder

in May 2023

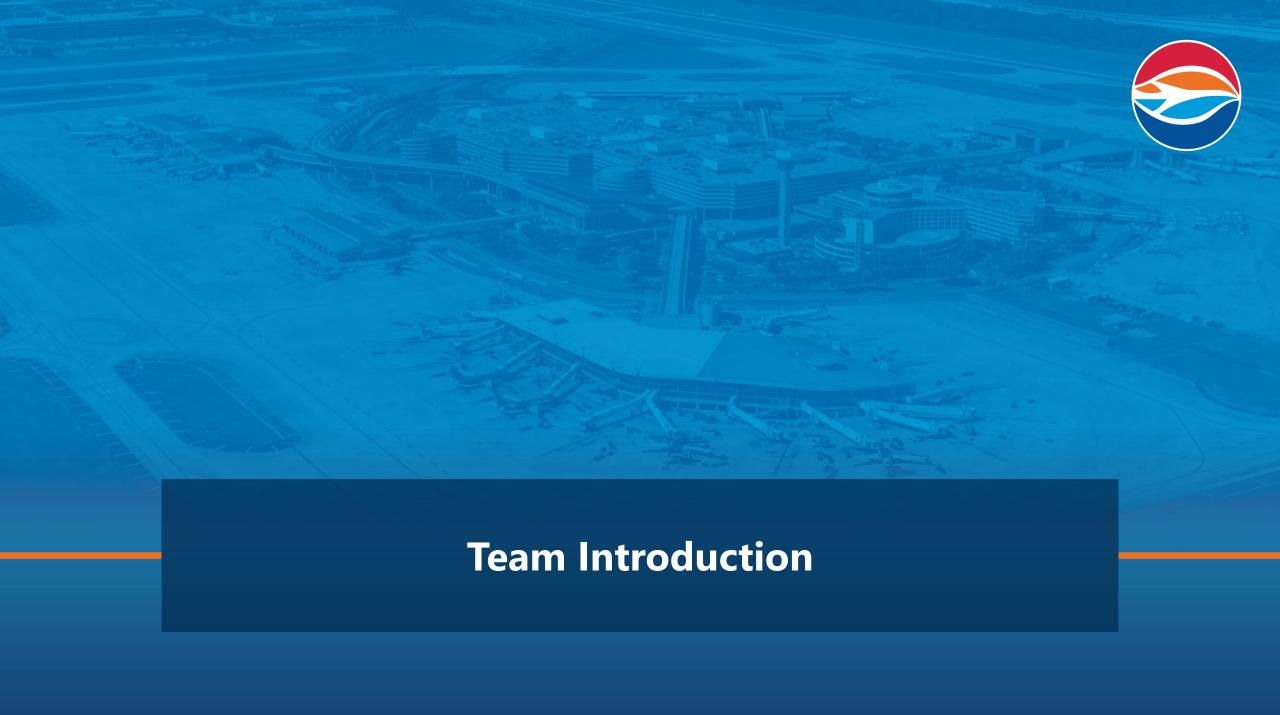
NEXT: August 2023- Board awards Part 1 Design Contract

TIMELINE: Construction begins in 2024. Expected completion in 2027.









Team Introduction





RICONDO TEAM



Subconsultants

Years of Airport
Consulting Experience



Sebastien Carreau

Technical Services Lead

20 Years of Airport Consulting Experience





















Agenda

Introduction/Opening Remarks

Master Plan Update Definition and Process

- What is an Airport Master Plan Update?
- Why Prepare a Master Plan Update?

2022 MPU Project Schedule and Goals

Aviation Activity Forecasts

Master Plan Recommendations by Planning Activity Level

Airport Layout Plan (ALP) Considerations

- Airfield
- Evolving Technology Advanced Air Mobility

Questions and Discussions





What is an Airport Master Plan Update?

"An airport master plan is a comprehensive study of an airport and usually describes the short-, medium-, and long-term development plans to meet future aviation demand."

FAA Advisory Circular 150/5070 –
 6B – Airport Master Plans

Responds to the local and regional air transportation needs

7

Serves as a roadmap for achieving HCAA's vision and airport improvement strategies for TPA



Reflects new and emerging industry trends



Ensures compliance with ongoing changes in airport design criteria



Guides future airport development and enhancements





Why Prepare a Master Plan Update?



Anticipate and prepare for future demand



Remain proactive, given the economic value of TPA as a gateway to the West Coast of Florida



Prepare a strategy for the cohesive development of the Airport



Maintain long-term financial sustainability



Leverage state and federal funding sources

Culminates with an updated Airport Layout Plan







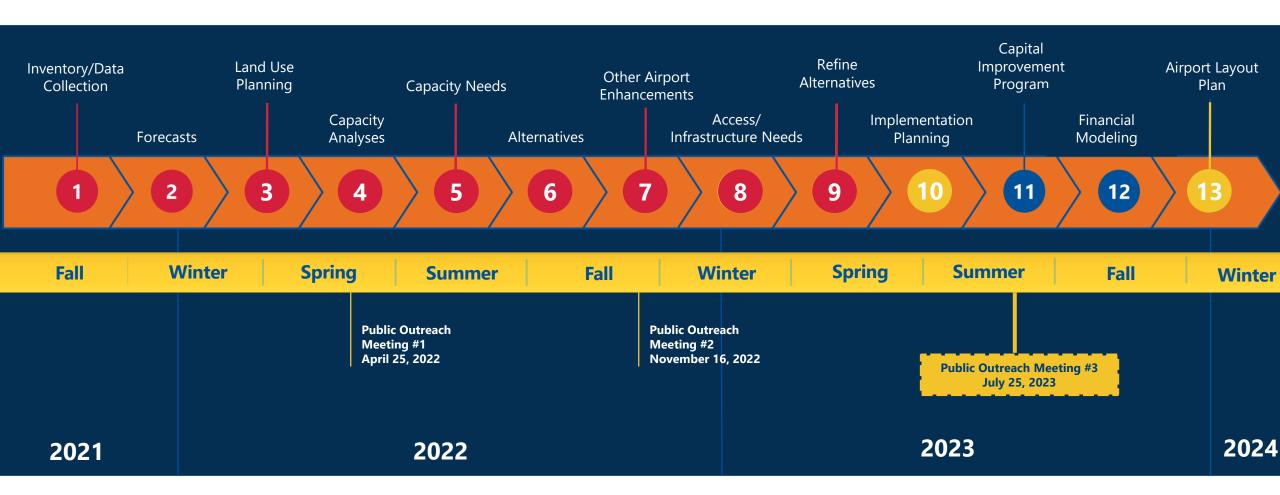
Federal Aviation Administration Airport Improvement Program (AIP)





2022 MPU Progress Update







2022 Master Plan Update Goals



Formulate 20-year forecasts for the Airport





Revalidate Airside D plan and assess timing for the initial buildout of the North Terminal





Identify newer or emerging trends and technologies





Validate the Terminal, roadway and curbfront capabilities to serve 34-million annual passengers





Assess TPA's existing airfield capacity





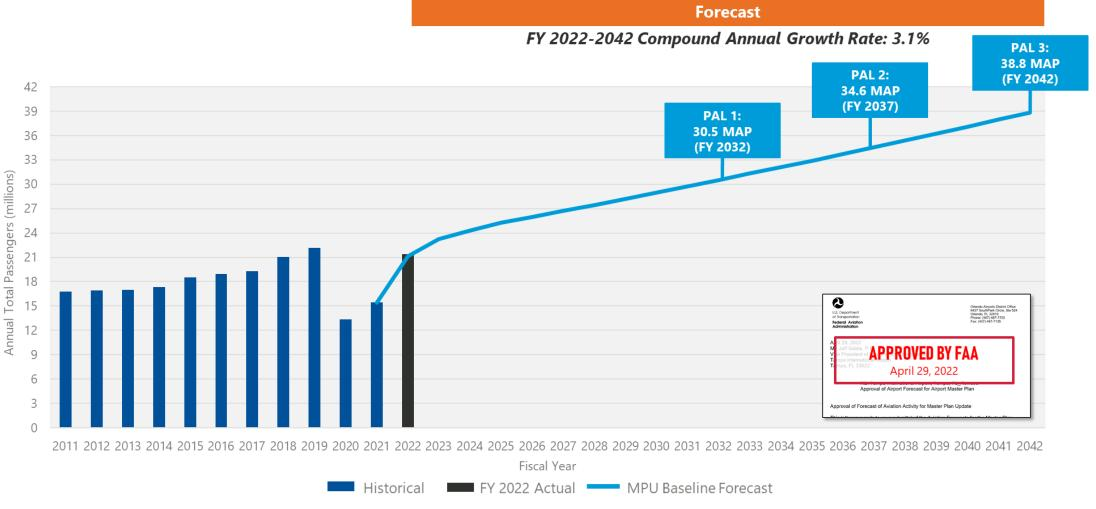
Assess needs and opportunities for additional capacity enhancements





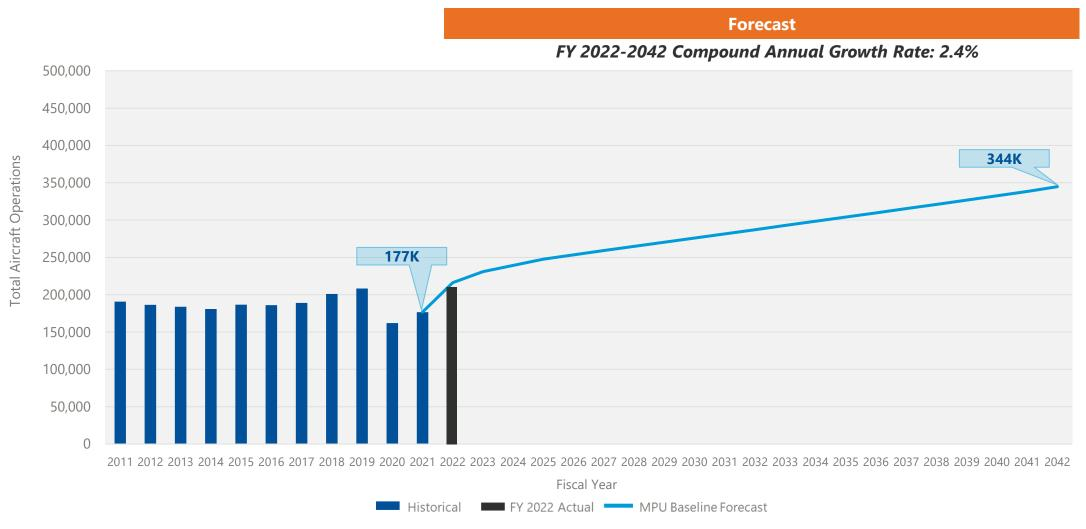


Total Passengers Forecast (in Million Annual Passengers) and Planning Activity Levels (PALs)





Total Aircraft Operations Forecast







Airport Needs to Serve PAL 1 (30.5 MAP; FY 2032)

- **North Remain Overnight (RON) Aircraft Parking Positions** (Approved in FY 2020 budget)
- Airside D (Approved in FY 2023 budget)
- **Red Express Curb** (Approved in FY 2018 budget)
- **Economy Parking Garage Expansion**
- **Economy Parking Road & SkyCenter Drive Roadway Improvements**

Legend:

Future or Expanded Facilities

Completed Projects

Future Airfield Pavement (Taxiways, Apron Areas)

Airfield Pavement Demolition



- North Employee Parking Expansion (Approved in FY 2023 budget)
- **Fuel Farm Expansion**
- **A-Sort Building Expansion**
- **Taxiway Improvements (Add Shoulders) to Serve Aircraft Design Group V**
- O'Brien St & W Spruce St **Roadway Improvements**

Baseline **Conditions** Assume the **Following:**

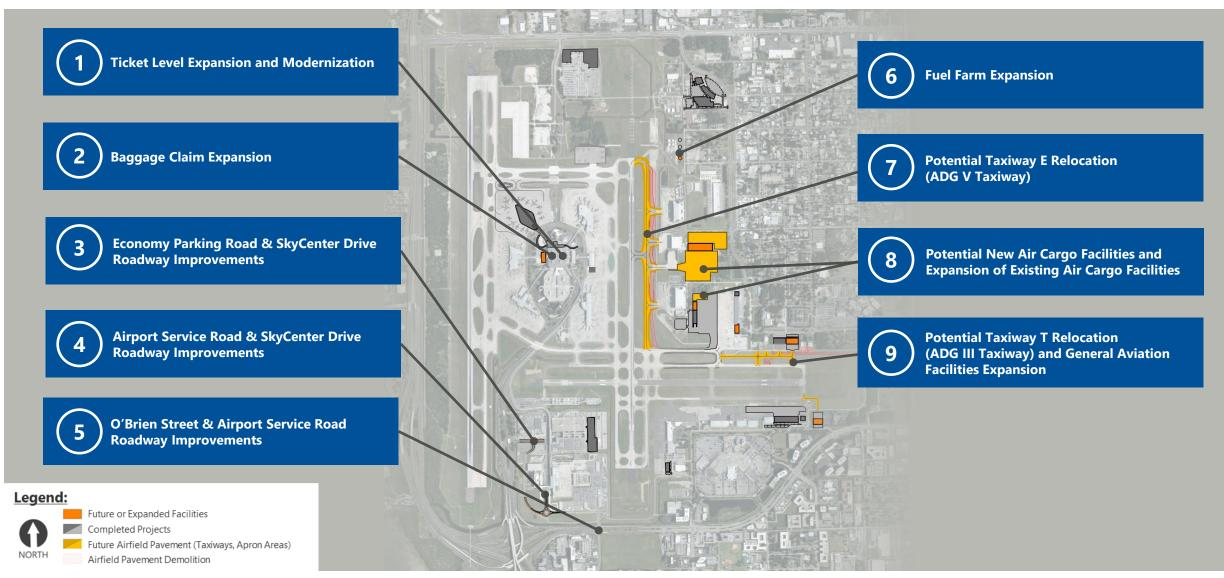
- Sheltair Hangars and Apron
- Jet ICU Hangar
- UPS Cargo Building and Apron

30

- CAE USA Headquarters

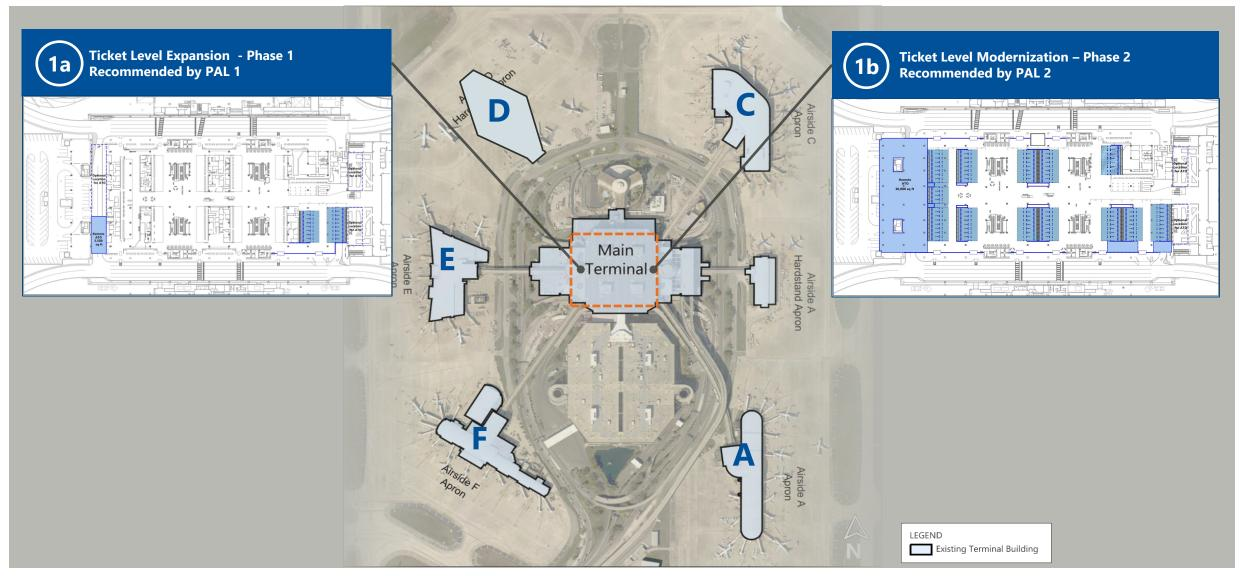


Airport Needs to Serve PAL 2 (35 MAP; FY 2037)



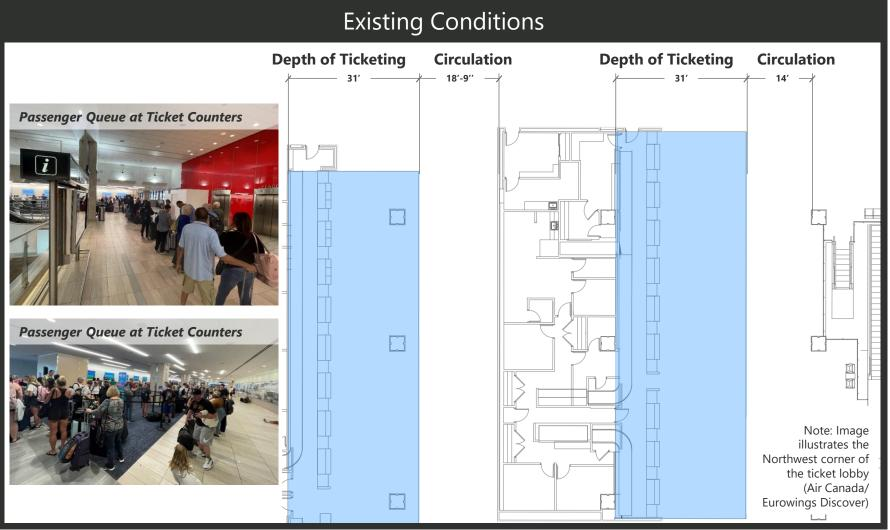


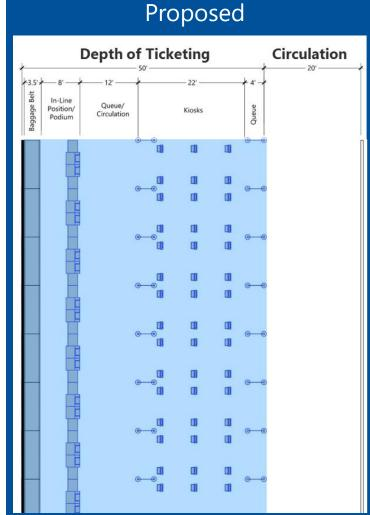
Ticket Level Expansion and Modernization





Ticket Level Expansion and Modernization Enlarged Ticket Counter and Ticket Lobby Template

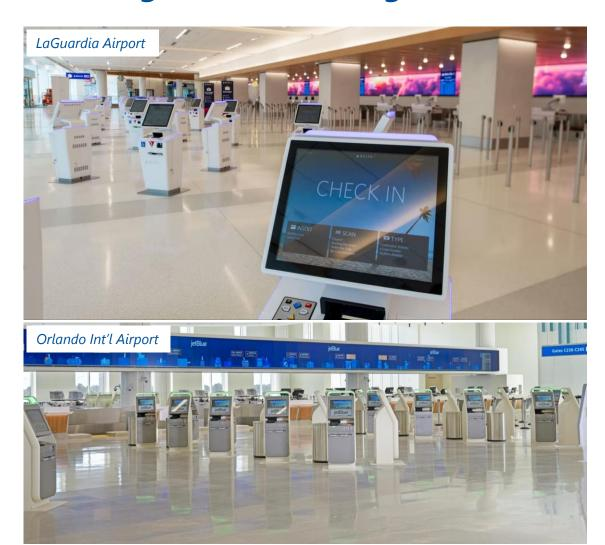







33

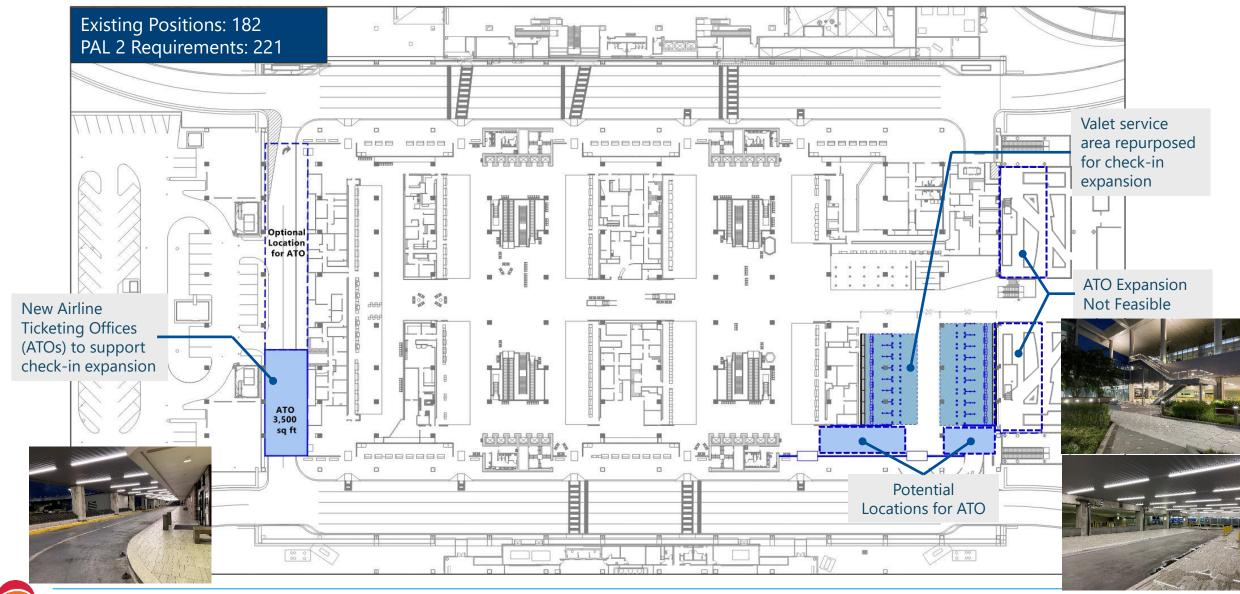
Illustrative Examples for Future Configuration Modernizing and Positioning for the Future





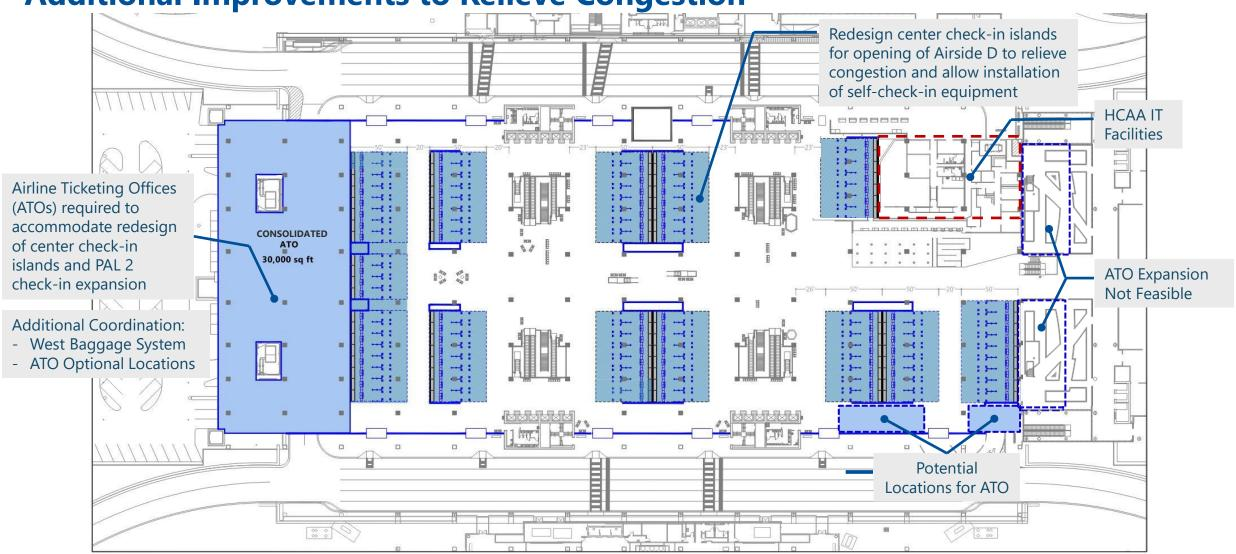


Ticket Level Expansion | Phase 1



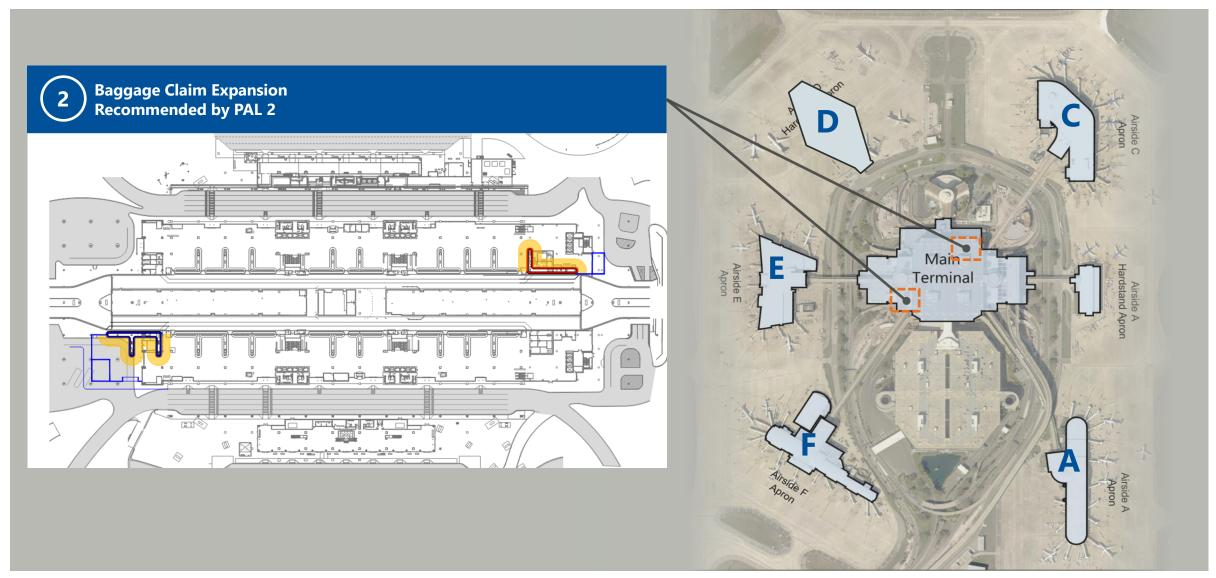
Ticket Level Modernization and Expansion | Phase 2

Additional Improvements to Relieve Congestion



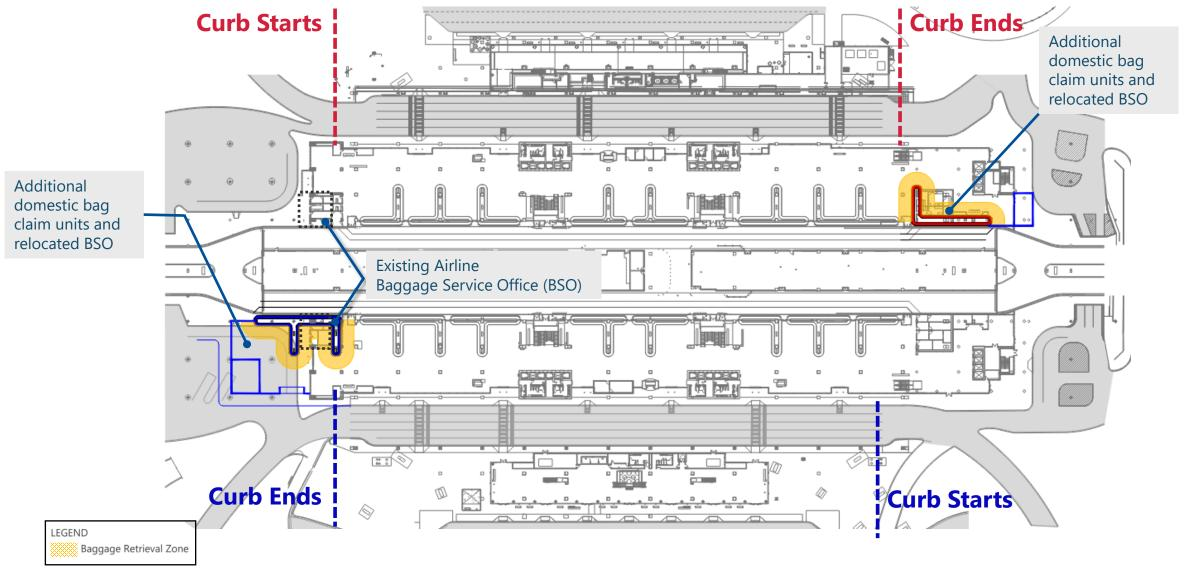


Baggage Claim Expansion



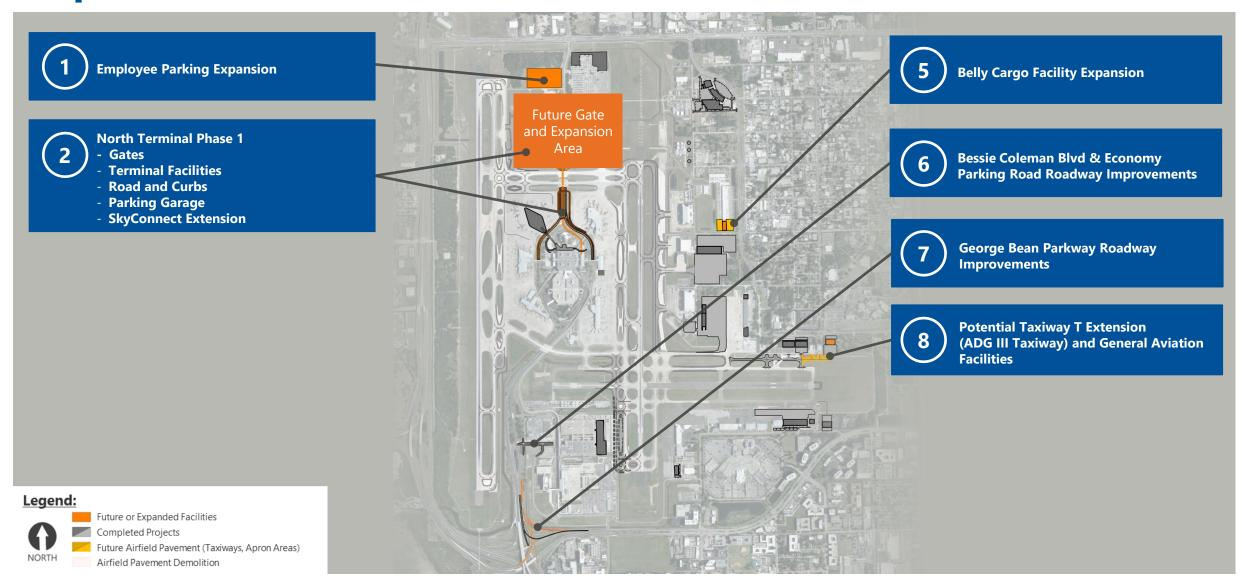


Baggage Claim Expansion





Airport Needs to Serve PAL 3 (39 MAP; FY 2042)





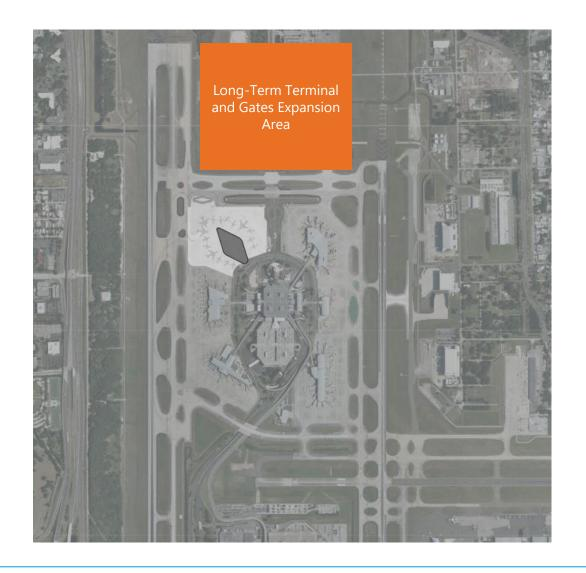
Gates and Terminal Requirements to Serve PAL 3 (39 MAP, FY 2042)

Additional Aircraft Gates (10 to 12)

Ticket Lobby (44 counters)

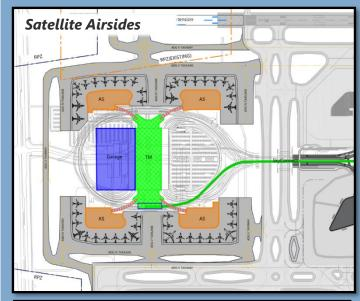
Outbound Baggage Systems

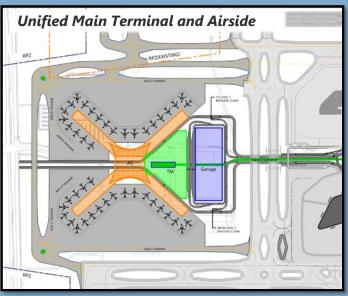
Baggage Claim Carousels (2 to 3 devices)

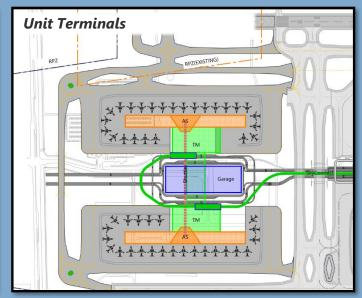


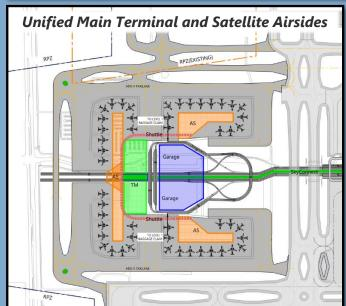


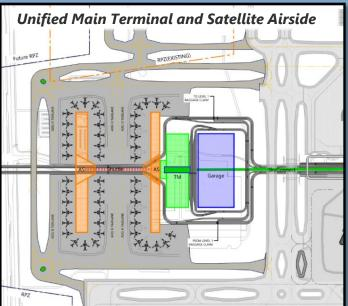
2022 MPU - North Terminal Alternatives

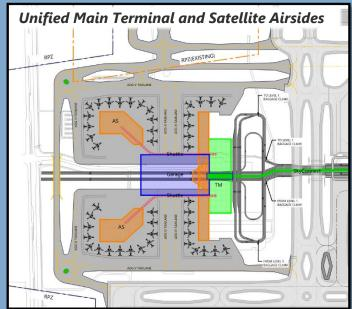














2022 MPU Conclusions



Master Plan Analysis Tested the Alternate Configurations for Serving the Following:

Site Supports up to a 45-Gate Buildout

- Passenger capacity up to approximately 55-60 MAP
- Compatible with airfield capacity including third parallel

Aircraft Hardstands

Dual Taxilane System

Landside Supporting Infrastructure to serve up to 45 Gates:

- Roadways and Curbs (peak month average day inbound daily traffic volumes up to 104,600)
- Parking Garage
- SkyConnect Extension

The long-term (15 years+) terminal and gates expansion area will be further refined and evaluated as part of the next Master Plan Update







Airfield

2022 Tampa International Airport Master Plan Update (MPU)

2022 MPU Airfield Improvement Recommendations

- Primarily consisting of taxiway geometry and fillet improvements
- To support existing and projected aircraft fleets
- To comply with current FAA design standards (updated March 2022)
- Proposed improvements would be incrementally implemented as part of taxiway pavement rehabilitation projects

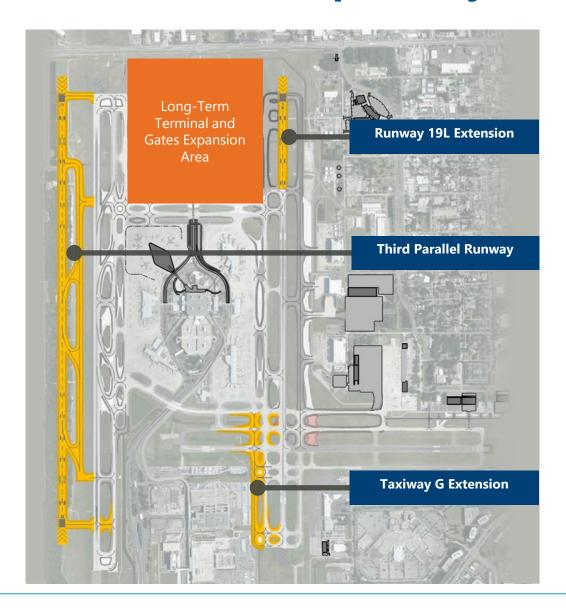




45

Ultimate Airfield Reflected in Current Airport Layout Plan (ALP)

Refined to meet current FAA design standards







Evolving Technology – Advanced Air Mobility

2022 Tampa International Airport Master Plan Update (MPU)

Advanced Air Mobility (AAM)

Rapid evolution of eVTOLs has led to the concept of AAM

Advanced Air Mobility (AAM) is defined as a safe and efficient aviation transportation system that will operate highly automated aircraft to transport passenger and cargo in urban and regional environments. Other uses include public services, and private / recreational operations. – FAA



SOURCES: Federal Aviation Administration, https://www.faa.gov/uas/advanced_operations/urban_air_mobility (accessed March 17, 2022); Vertical Flight Society, https://vtol.org/news/press-release-vfs-electric-vtol-directory-hits-600-concepts (accessed March 17, 2022).

Advanced Air Mobility Implementation Timeline



2022-2025

CERTIFICATION, TESTING, AND EVALUATION



2025 - 2030

INITIAL DEPLOYMENT





2030-2035

OPERATIONS IN FEW CITIES WITH LIMITED AUTOMATION



2035-2040

OPERATIONS IN FEW CITIES WITH ADVANCED AUTOMATION



2040-2045

OPERATIONS IN MULTIPLE CITIES WITH ADVANCED AUTOMATION



2045+

OPERATIONS IN MULTIPLE CITIES WITH FULL AUTOMATION

INCREASING COMPLEXITY AND SCALE OF OPERATIONS

SOURCE:

Adapted from Advanced Air Mobility, Deloitte, January 2021 https://www2.deloitte.com/us/en/insights/industry/aerospace-defense/advanced-air-mobility.html



Potential AAM Sites

Intersection of W. Tampa Bay Blvd. and Airport Service Road



Intersection of Jim Walter Blvd. and W. Columbus Dr.



South of W. Dr. Martin Luther King Jr. Blvd.



North of Ohio Avenue



North Terminal Parking Garage



Long-Term Parking Garage



Economy Parking Garage



Rental Car Center

Legend:



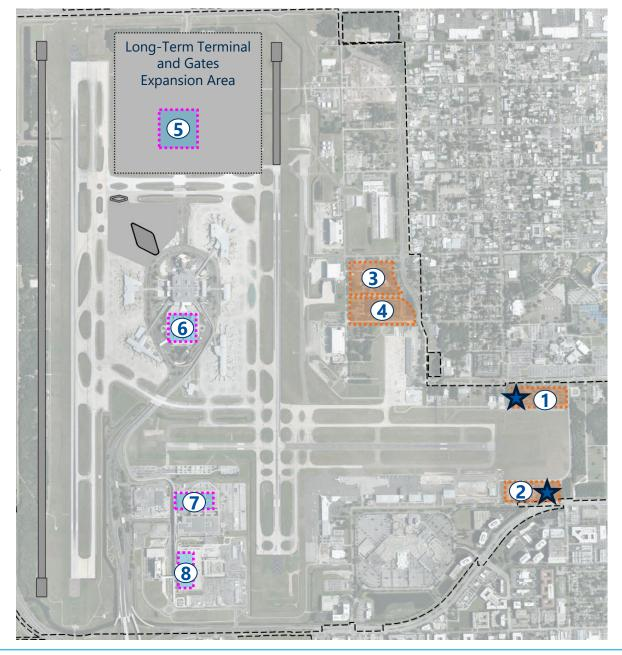


Passenger Transport (Air Taxi) or Air Cargo

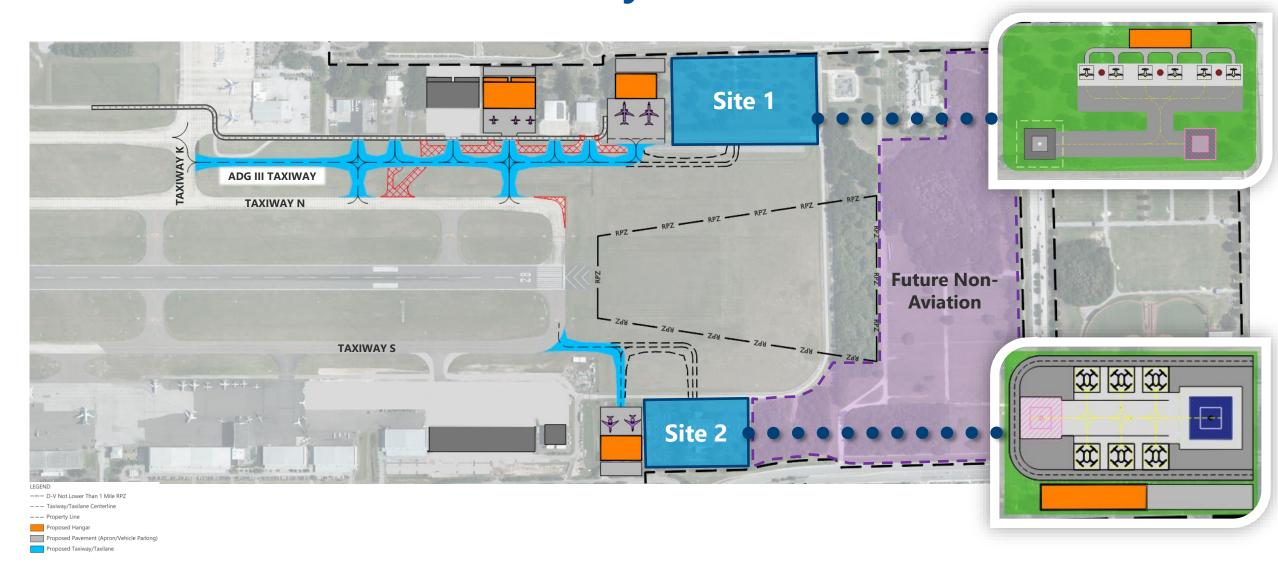


Preferred Site





Preferred Advanced Air Mobility Sites





Questions and Discussion



Next Steps



Finalize Capital Improvement Program (includes cost estimating for the recommended improvements)



Submit Airport Layout Plan (ALP) Drawing Set to the Federal Aviation Administration



Complete Final Documentation

2022 TPA Master Plan Update Webpage/Feedback Form



tampaairport.com/master-plan/2022-update



